### Week 14, Day 5


# **Telling the time**

Each day covers one maths topic. It should take you about 1 hour or just a little more.


It might also be helpful to watch this short video on Introducing Time in the Early Years

from Prof. Ruth Merttens.


1.



Tackle the questions on the **Practice Sheet**. 2. There might be a choice of either Mild (easier) or Hot (harder)! Check the answers.

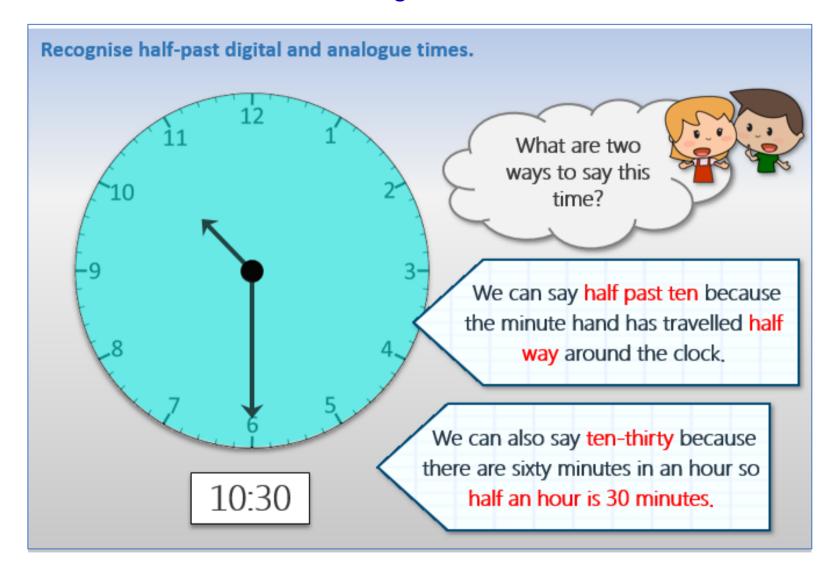


3. Finding it tricky? That's OK... have a go with a grown-up at A Bit Stuck?

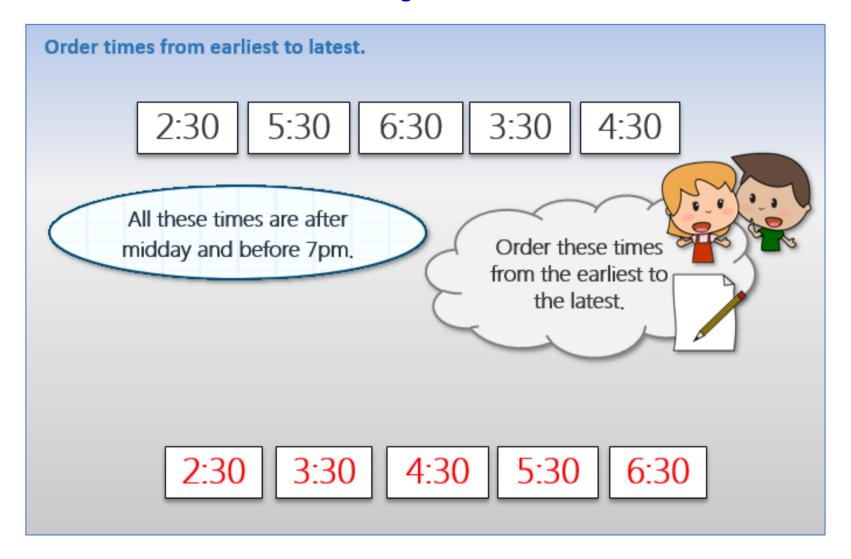


Think you've cracked it? Whizzed through the Practice Sheets? 4. Have a go at the Investigation...

# **Learning Reminders**

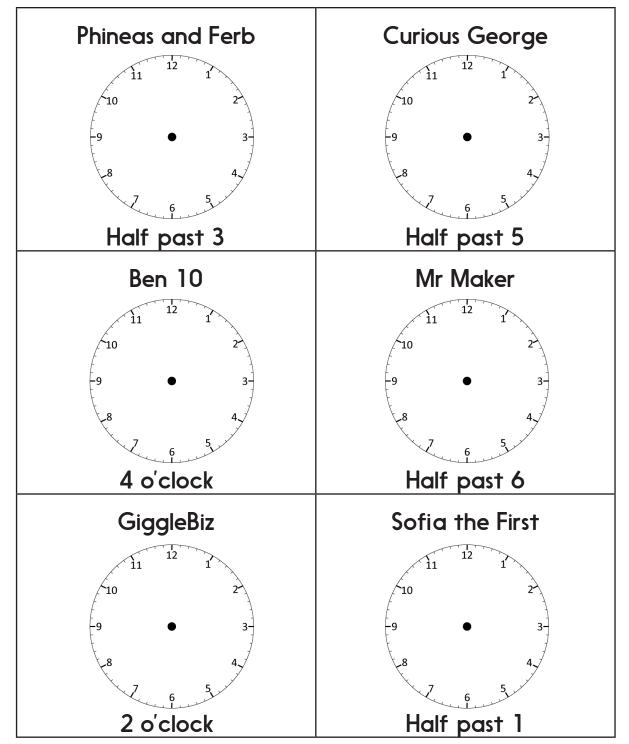


# **Learning Reminders**



# Practice Sheet Mild TV shows

Draw hands to show the start of these TV shows.



#### Challenge

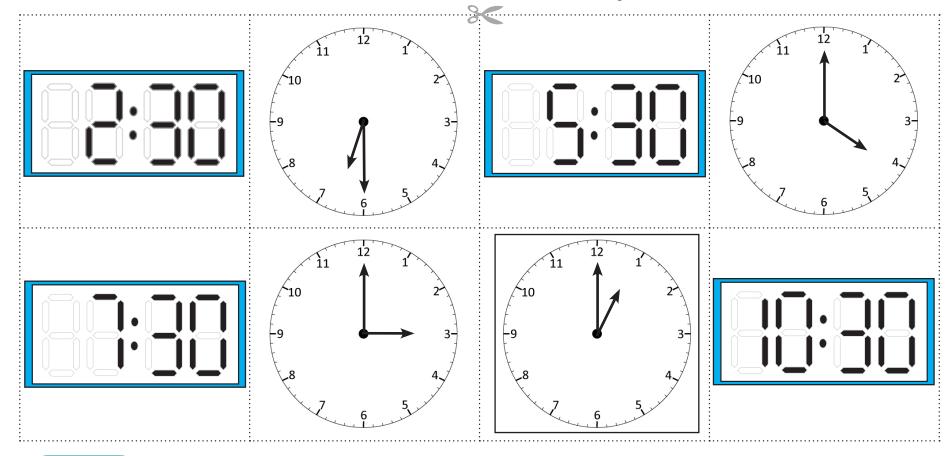
Now order the programmes from earliest to latest.

### **Practice Sheet Hot**

# Tuesday times

Cut out the cards, showing times after lunch. Order them earliest to latest.

Stick them in your book, then draw a picture to show what you would be doing at that time on a Tuesday.

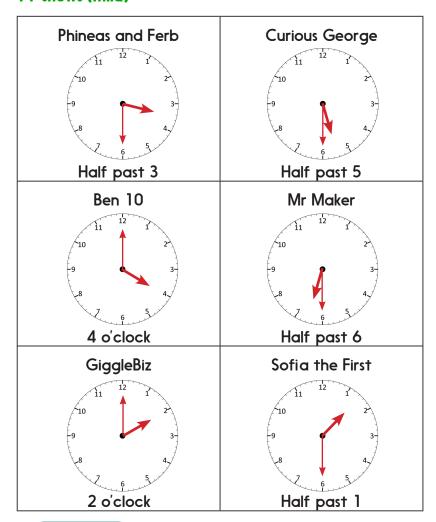


#### Challenge

Write at least five pairs of half-past times with two hours between them.

# **Practice Sheets Answers**

#### TV shows (mild)



#### Challenge

In order earliest to latest....

Sofia the First (1.30) GiggleBiz (2.00) Phineas and Ferb (3,30) Ben 10 (4.00) Curious George (5.30) Mr Maker (6.30)

#### Tuesday times (hot)

Times in order earliest to latest and example of activity undertaken at that time:

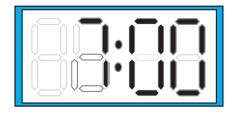
- 1.00 Lunch time
- 2.30 PE
- 3.00 Home time
- 4.00 Swimming club
- 5.30 Tea time
- 6.30 Bath time
- 7.30 Bed time
- 10.30 Fast asleep

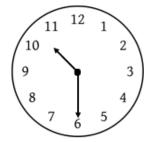
# A Bit Stuck?

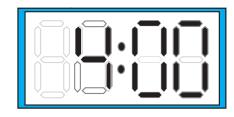
### TV times

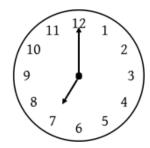
Draw lines between matching times.

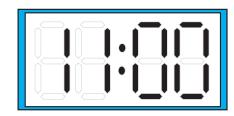


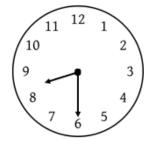


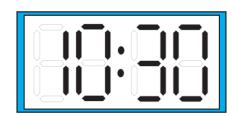




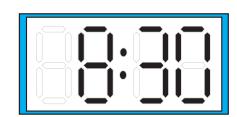






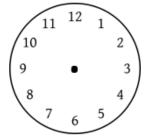


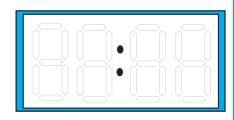




#### Challenge

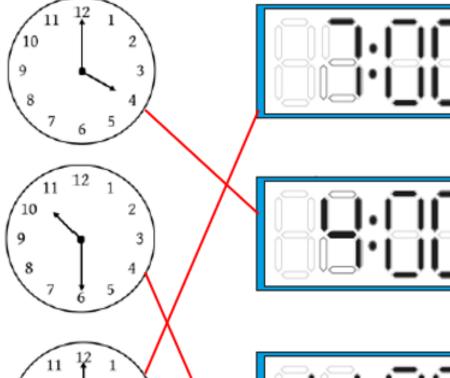
Draw your own clock face and matching digital time.

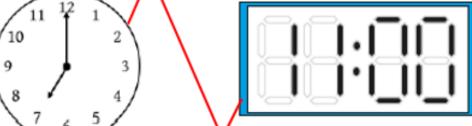


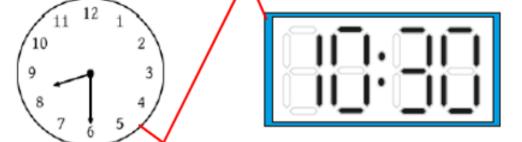


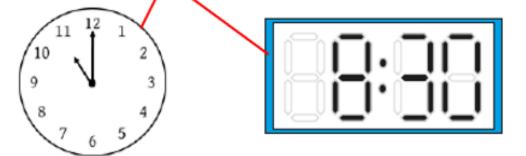
# A Bit Stuck?

### **Answers**









# Investigation

# Time challenge

This is a game for two players.
 Spread out the word cards face down.

- Player 1:
   Take a clock face. Draw on the hands
   at an o'clock time.
- Player 2:
   Take a word card. Read it.

%

٠ŀ

冷

5

%

٠ŀ٠

<u></u>

CM3

11

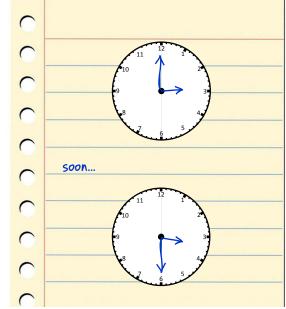
- 4. Together, work out a time that fits what the card tells you. Discuss this, for example, What time is soon after your time? 3:30.
- 5. Draw it on a clock face. This is your new time.
- Take another card, for example, earlier.
   Together: work out a time that fits what the card tells you, for example, 2:00.

BUT you may not draw a time you have already had!

- 7. Draw your agreed time on a clock face. This is your new time.
- 8. Keep playing like this until you have used all the cards if you can. You may get stuck! Discuss why you are stuck.

Turn the cards over and play again.

Which times are morning? Which are afternoon? What makes it hard to use a card?



%

3

# Challenge

Draw a time to start with and arrange the cards face up in an order where you know it will be possible to use them all, writing different times after each card.

© Hamilton Trust. Explore more Hamilton Trust Learning Materials at https://wrht.org.uk/hamilton

 $+ ? = x cm^3 \frac{1}{2} \div \frac{1}{2} \times m^2 \times \% - cm ? \times \div \frac{1}{2}$ 

