
Week 12, Day 4


Right angle turns (1)

Each day covers one maths topic. It should take you about 1 hour or just a little more.

1. If possible, watch the **PowerPoint presentation** with a teacher or another grown-up.



OR start by carefully reading through the **Learning Reminders**.



Tackle the questions on the Practice Sheet.
 There might be a choice of either Mild (easier) or Hot (harder)!
 Check the answers.



3. Finding it tricky? That's OK... have a go with a grown-up at A Bit Stuck?

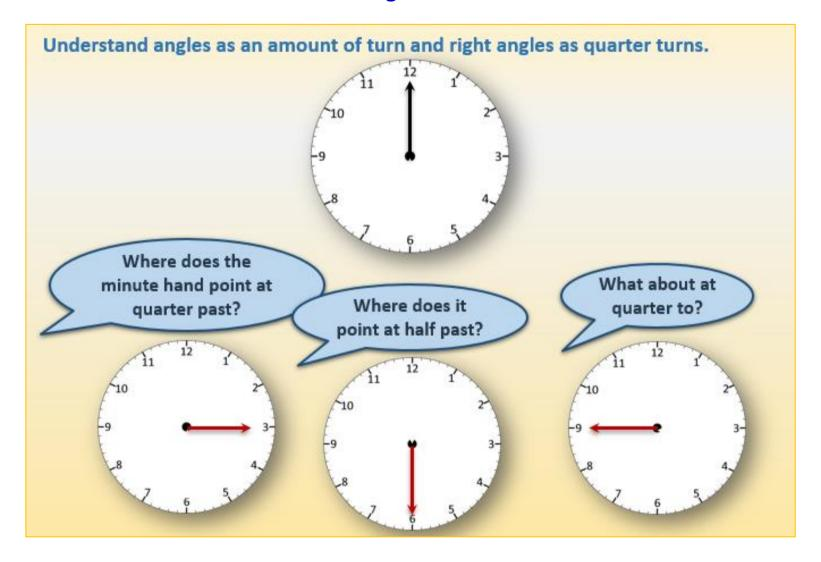


4. Have I mastered the topic? A few questions to **Check** your understanding.

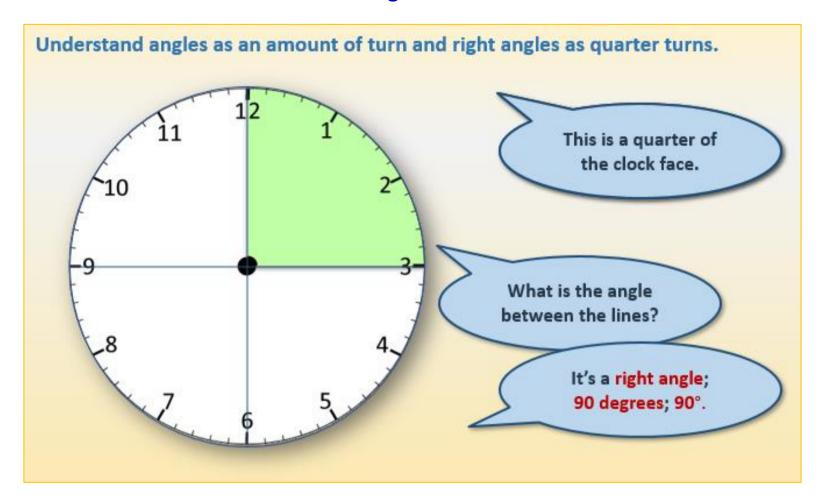
Fold the page to hide the answers!



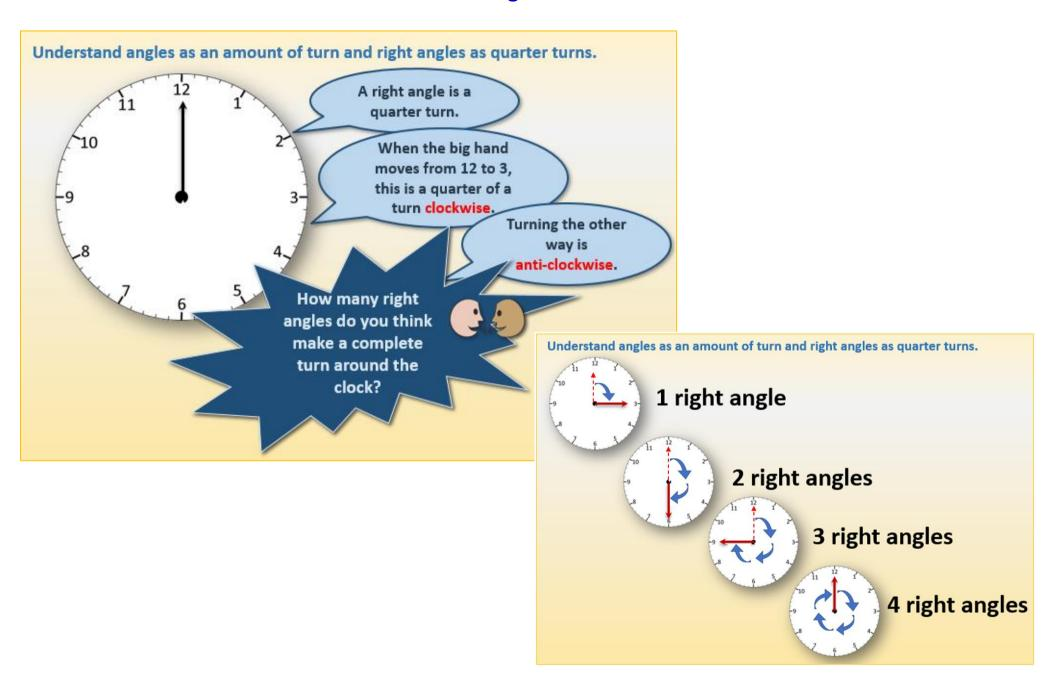
Learning Reminders



Learning Reminders



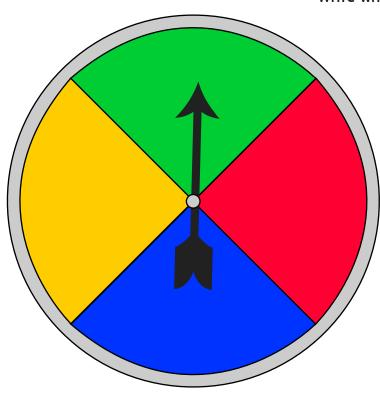
Learning Reminders



Practice Sheet Mild

Angles and turns

To begin with, the arrow points to the top.
Write what colour the arrow will be on after each spin.

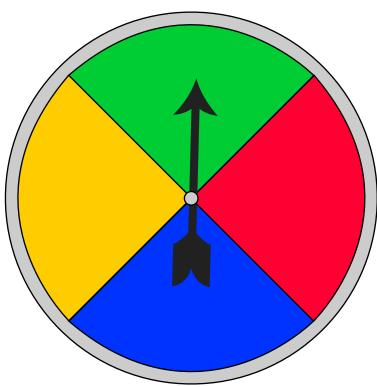


- 1. $\frac{1}{4}$ spin clockwise.
- 2. $\frac{1}{4}$ spin anticlockwise.
- 3. $\frac{1}{2}$ spin clockwise.
- 4. Two quarter turns clockwise.
- 5. Three quarter turns clockwise.
- 6. Three quarter turns anticlockwise.
- 7. One right angle turn anticlockwise.
- 8. Four right angle turns clockwise.
- 9. A 90 degree turn clockwise.
- 10. A 180 degree turn clockwise.

Practice Sheet Hot

Angles and turns

To begin with, the arrow points to the top.
Write what colour the arrow will be on after each spin.



- 1. 90 degrees clockwise
- 2. 90 degrees anticlockwise
- 3. 180 degrees clockwise
- 4. 180 degrees anticlockwise
- 5. 270 degrees clockwise
- 6. 270 degrees anticlockwise
- 7. 360 degrees clockwise

The arrow starts in yellow.

- a. What spin would make it point to green?
- b. What spin would make it point to blue?

Practice Sheets Answers

Angles and turns (mild)

- 1. $\frac{1}{4}$ spin clockwise. Red
- 2. $\frac{1}{4}$ spin anticlockwise. Yellow
- 3. $\frac{1}{2}$ spin clockwise. Blue
- 4. Two quarter turns clockwise. Blue
- 5. Three quarter turns clockwise. Yellow
- 6. Three quarter turns anticlockwise. Red
- 7. One right angle turn anticlockwise. Yellow
- 8. Four right angle turns clockwise. Green
- 9. A 90 degree turn clockwise. Red
- 10. A 180 degree turn clockwise. Blue

Angles and turns (hot)

- 90 degrees clockwise red
 90 degrees anticlockwise yellow
- 3. 180 degrees clockwise blue
- 4. 180 degrees anticlockwise blue
- 5. 270 degrees clockwise yellow
- 6. 270 degrees anticlockwise red
- 7. 360 degrees clockwise green

The arrow starts in yellow.

- a. What spin would make it point to green?90 degrees clockwise or 270 degrees anticlockwise
- b. What spin would make it point to blue?90 degrees anticlockwise or 270 degrees clockwise

© Hamilton Trust. Explore more Hamilton Trust Learning Materials at https://wrht.org.uk/hamilton

A Bit Stuck? Directions for Kay

First, watch this video about Young Kay the bison at https://www.bbc.co.uk/bitesize/clips/z7kwmp3

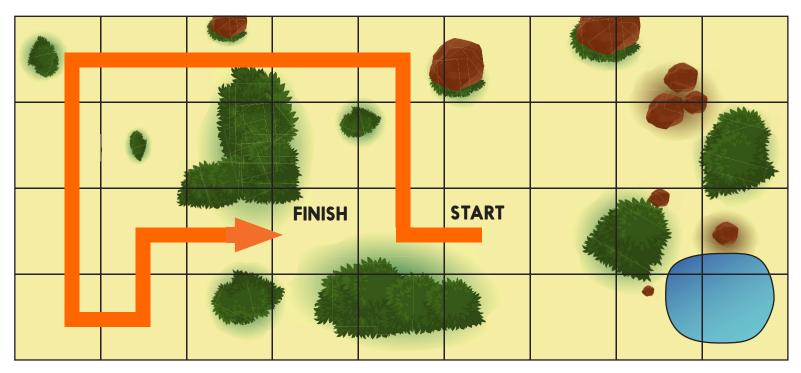
Now write your own instructions for Kay's journey from the START to the FINISH.

Kay understands phrases like

- walk forward 3 squares
- take a quarter turn left
- take a quarter turn right.

But these are not correct!

So, write the correct instructions to get Kay from START to FINISH...



© Hamilton Trust. Explore more Hamilton Trust Learning Materials at https://wrht.org.uk/hamilton

Check your understanding Questions

Imagine a clock showing to 3 o'clock.

The minute hand moves clockwise through 3 right angles.

What is the time?

What is the angle between the hands of a clock at 6 o'clock?

Write true or false for each statement.

- a. A right angle is 100 degrees.
- b. If you turn clockwise you turn to the right.
- c. A quarter turn is 90 degrees.
- d. A $\frac{3}{4}$ turn is 180 degrees
- e. Two quarter turns clockwise will mean you face the same direction as two quarter turns anticlockwise.

Check your understanding Answers

Imagine a clock showing to 3 o'clock.

The minute hand moves clockwise through 3 right angles.

What is the time? 3:45 or quarter to 4.

What is the angle between the hands of a clock at 6 o'clock? 180 degrees

Write true or false for each statement.

a. A right angle is 100 degrees. False, it is 90 degrees.

b. If you turn clockwise you turn to the right. Truec. A quarter turn is 90 degrees. True

d. $A^{3}/_{4}$ turn is 180 degrees. False, it is 270 degrees.

e. Two quarter turns clockwise will mean you face the same direction as two quarter turns anticlockwise.